## Appendix 5: Summary of responses from the online poll

#### South West Herts Summary

# "What should be the highest priorities for SW Hertfordshire in the next 30 yrs?"

#### Breakdown by area

This grid shows % of votes for each option based on the area the respondent selected they were from. The colour coding is based on the area i.e. pink represents the lowest % of votes for the area, the GMV green represents the highest.

#### Number of votes per area

3
5
4
13
1

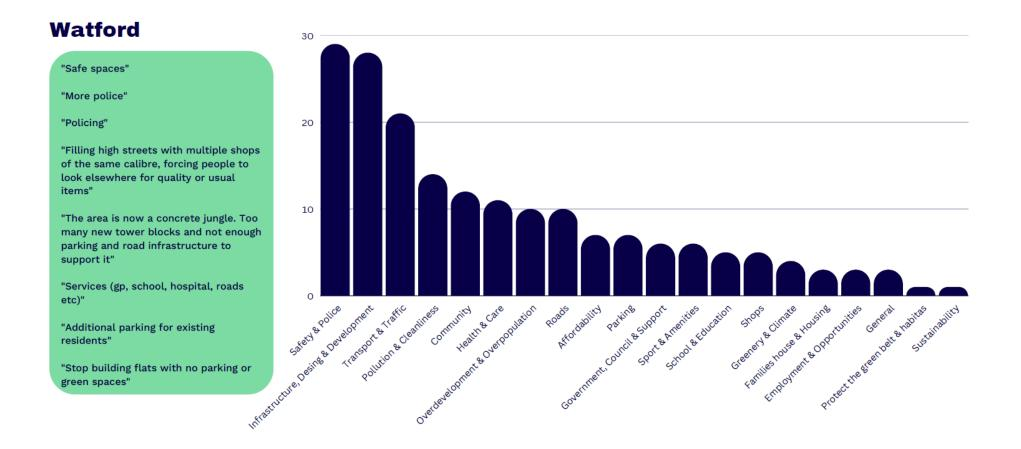
Area	Natural & green living	Local employment opportuniti es	A healthy & thriving community	Well- connected living	Quality homes & places	Sustainable Infrastructu re
Dacorum	23%	12%	17%	10%	12%	25%
Hertsmere	28%	10%	17%	12%	10%	24%
l don't live/work here	23%	13%	15%	9%	19%	21%
St Albans	24%	12%	17%	10%	12%	24%
Three Rivers	26%	14%	17%	10%	12%	22%
Watford	22%	15%	15%	11%	15%	22%

These results showcase to us that the majority of areas in SW Herts consider Natural & green living the highest priority for SW Herts.

Following closely as the second highest priority is Sustainable infrastructure. This indicates to us that there is a general want/need for environmentallyconscious living in SW Herts.

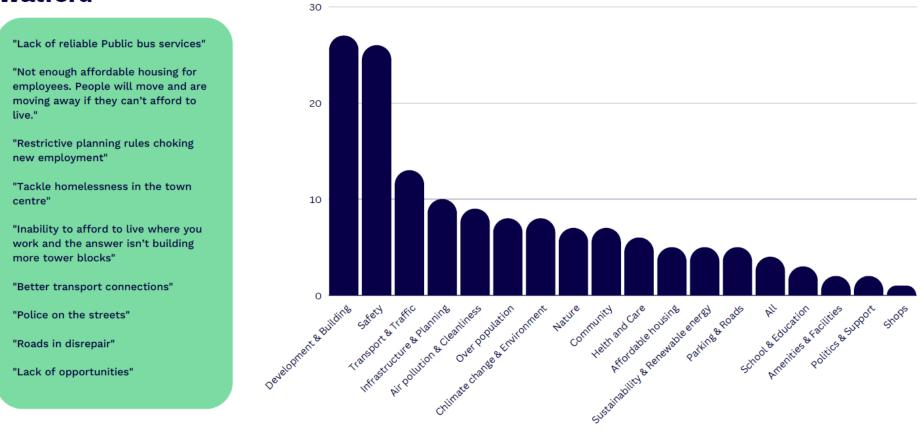
Equally, the majority of areas agree that Wellconnected living should be last priority over the next 30 years. Hertsmere considers Local employment opportunities and Quality homes & places to be of lesser priority.

## Summary of Watford responses: Environment

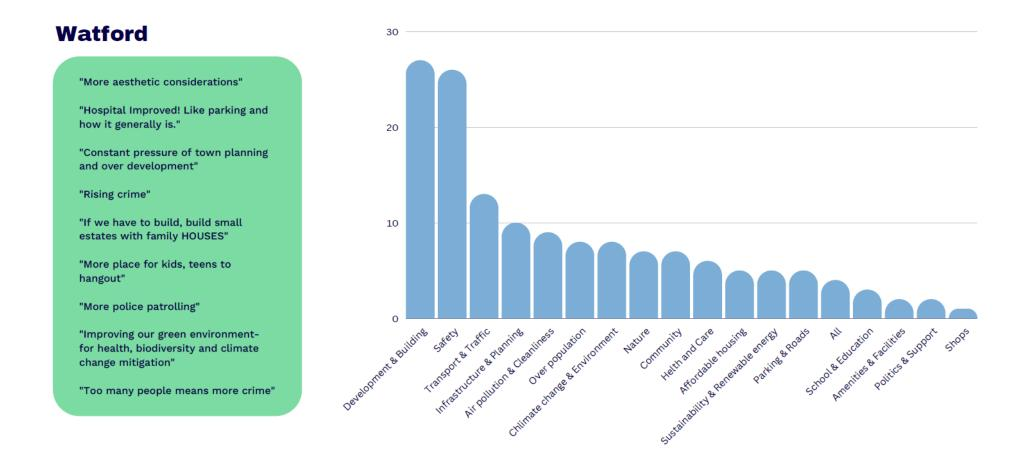


## Summary of Watford responses: Working

## Watford

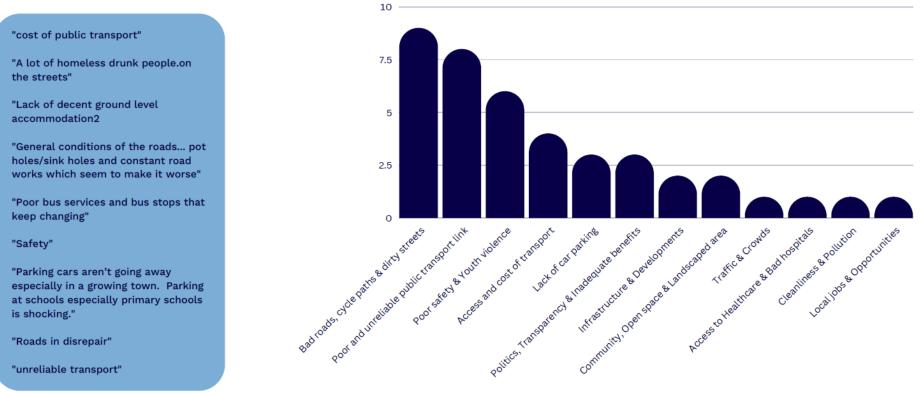


## Summary of Watford responses: Living

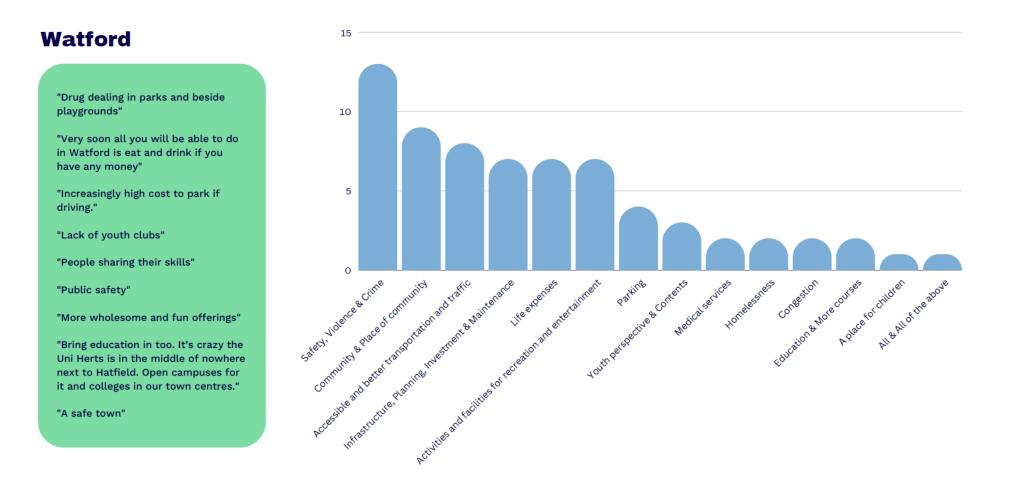


## Summary of Watford responses: Moving

# Watford



## Summary of Watford responses: Playing



## Summary of Watford responses: Growth

## Watford

